

http://www.cashinonchaos.com/hans

## CASH IN ON CHAOS NEWSLETTER - April 29, 1999- 99-4

Dr. Hans Hannula, voice 303-452-5566, fax 303-457-9871,email allarson@cashinonchaos.com

Stocks have continued their rally, but are showing loss of momentum. Tbonds continue down. Swiss Franc weakens. Gold remains lackluster. Wheat retesting historic bottom. World markets nearing tops. Solar stirring force revisted. Market harmonics explained. A great man passes.

STOCKS

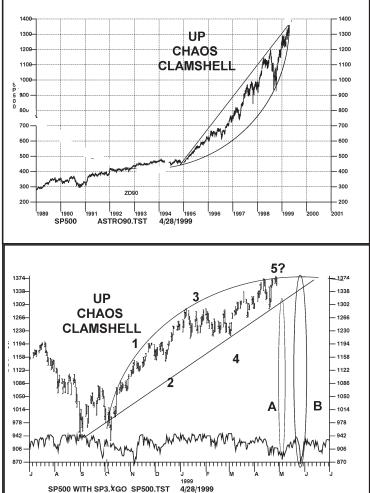
## Stocks have continued their rally, but are losing momentum.

Stocks have continued to rebound very strongly off of the October 1998 low. This rally appears to be the final stages of an up Chaos Clamshell from 1994. As shown in the long term chart, prices are meeting resistance at the straight line that forms the top of the up Chaos Clamshell. We can expect some short term weakness this month.

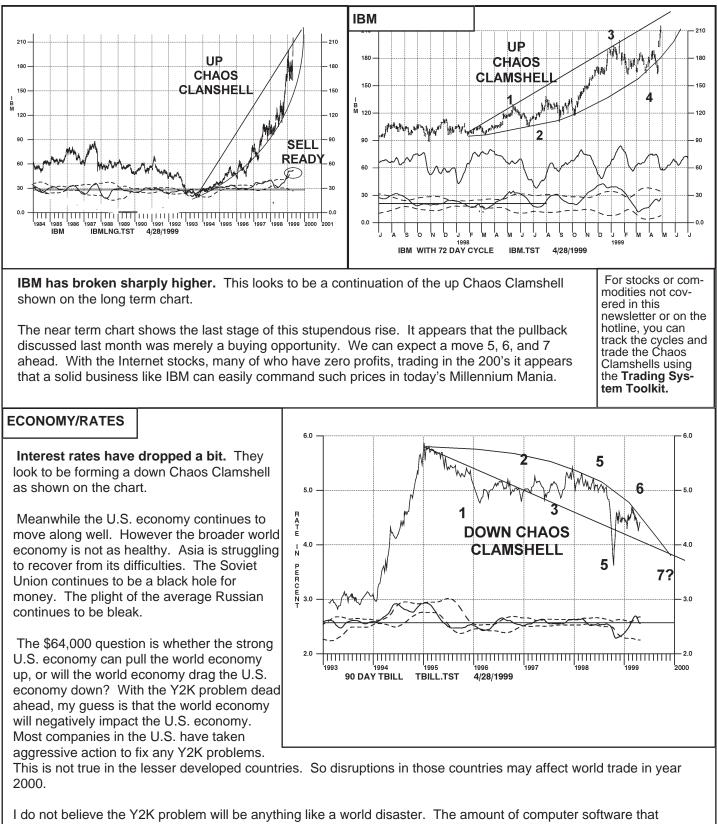
The near term chart shows the up Chaos Clamshell from the October low. It is showing resistance at the top arc. We can expect a pullback in May. Then we can expect a final rally into the first week of June. Following that I suspect that the market will correct a major part of the rally since last October.

Many individual stocks have already topped and many stock groups are in decline. We have recently witnessed significant divergence between the Dow 30 stocks and the broader based S&P 500. This divergence is usually a sign of weakness just ahead.

Investors should be out of stocks. Traders are currently short. Check the hotline for updates.



This letter is written by Dr. Hans Hannula, full time trader, PhD (Electrical and Computer Engineering), RSA, CTA. It incorporates his original scientific research into market chaos, its causes, patterns, and trading techniques. The Chaos Clamshell shown is the unclassified version of the confidential *Hannula Market Fractal*, which is taught in his *Cash In On Chaos* course. Hotline updates to this letter are give at 7 PM Eastern, 1-900-776-7272, \$2 per minute for 2-3 minutes, \$6-8 total. See page seven for more details.

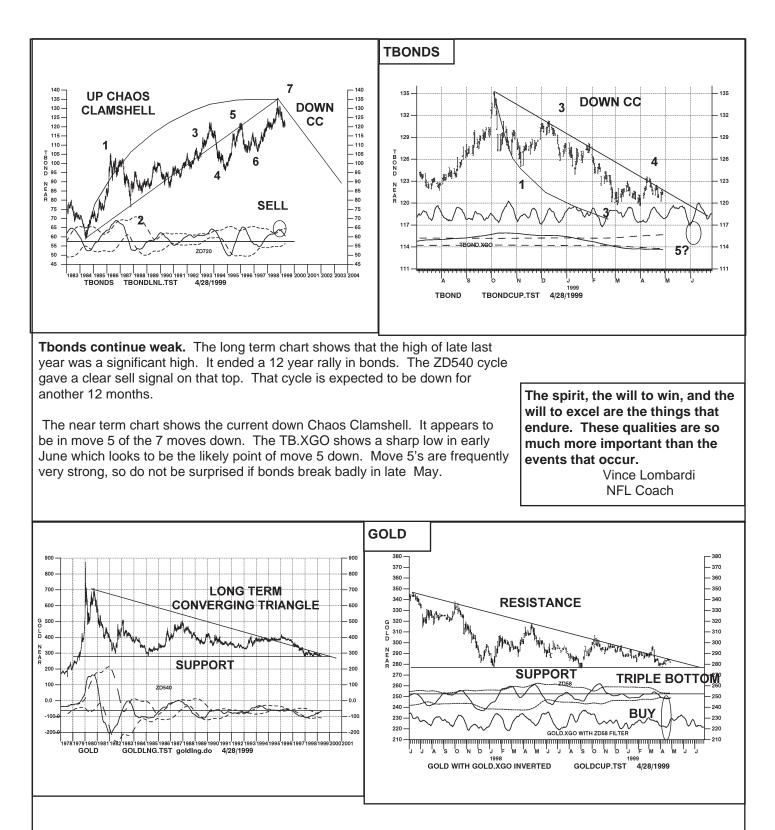


actually subtracts two years is a small percentage of the world's total software. There is a mistaken belief that computers imbedded in such things as generator controllers, navigation systems, and other process control applications will all fail in 2000. This is not so because most of those programs do not even use dates. So while we may have some

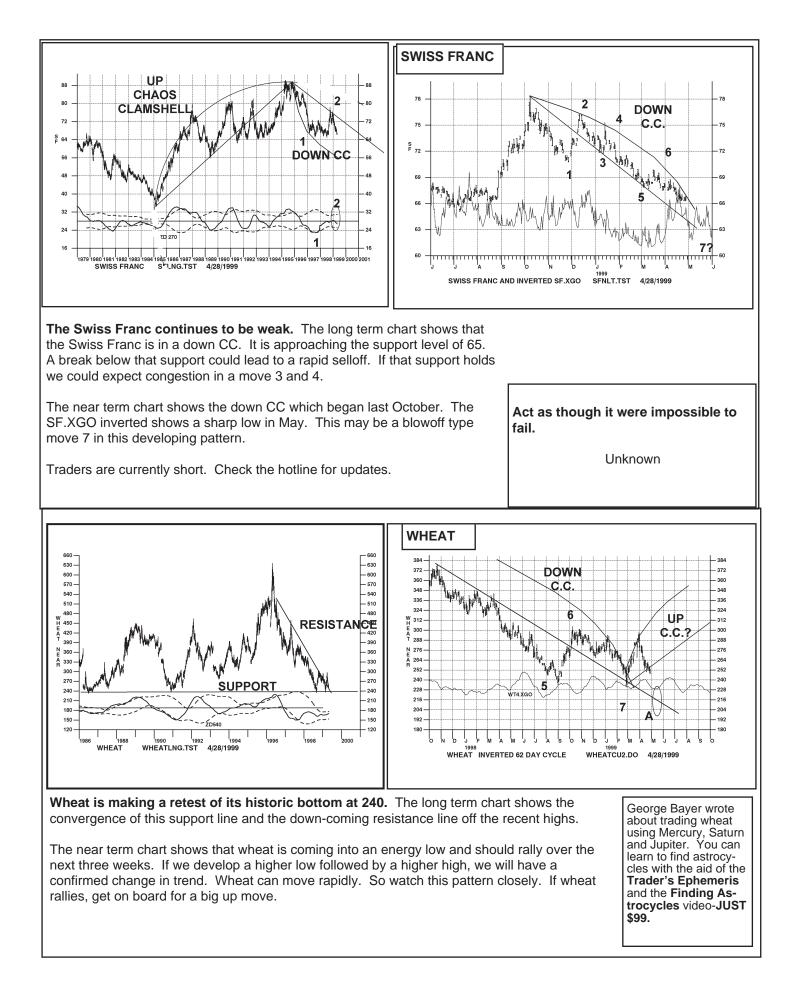
disruptions, I think they will be temporary.

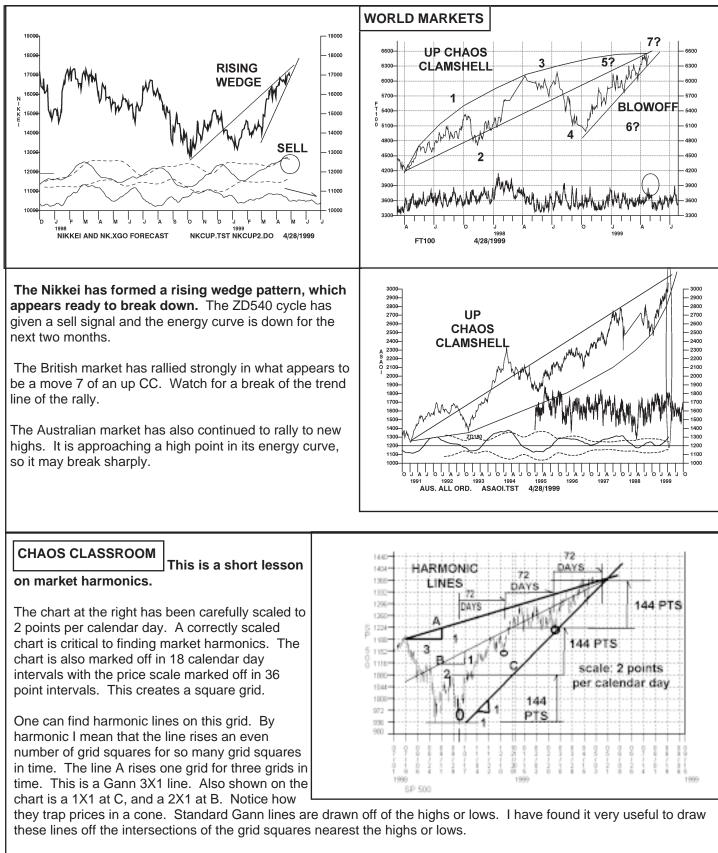
The only time you can't afford to fail is the last time you try.

Charles Kettering



There is a new way to spell boring - GOLD. Gold continues to rest on its historical support level on both the long term and near term charts. It is hard to imagine that this will go on forever, but only patient investors can stand the tension of holding gold. On the other hand, traders have an easy trading setup in this pattern. One simply puts a buy stop above the resistance line of the converging triangle, and a sell stop below the support line. When one stop is hit the other stop becomes the protective stop. Cycles are indicating that gold is about to rise, so long term holders of gold should probably sit tight. Those not holding gold should start to accumulate rapidly if the resistance line is broken to the upside.





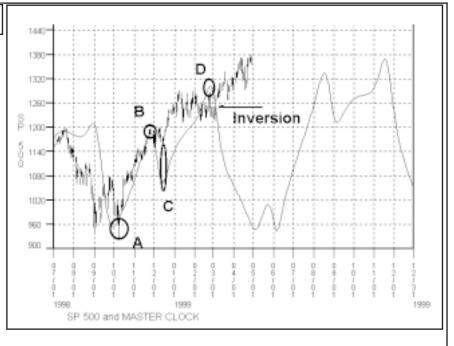
Harmonics mean multiples. You can see multiples of 144 points looking vertical on the chart. Corresponding to these price harmonics are time harmonics of 72 days, which mark the lows as shown.

This behavior of prices is not at all accidental. It is a result of the laws of energy addition.

## ASTROPHYSICS AND CHAOS THEORY

My introduction to the idea that the solar system affected prices is due to Col. Ev Garrett. It is with great sadness that I learned of his passing this month. Those of you who have read my website have encountered him under the code name, "The Solar Eagle."

He first introduced me to the idea that the radiation coming off of the Sun affected cycles on Earth. In discussing this with him I learned that there was a formula for the tidal forces that the planets exert on the Sun. I volunteered to write a computer program for Ev to calculate this force. I researched the correlation between this tidal force and all the cycles reported by the Foundation for the Studies of Cycles. Every single cycle that they had found had some relationship to this Solar stirring



force. I, therefore, began calling this function the Master Clock.

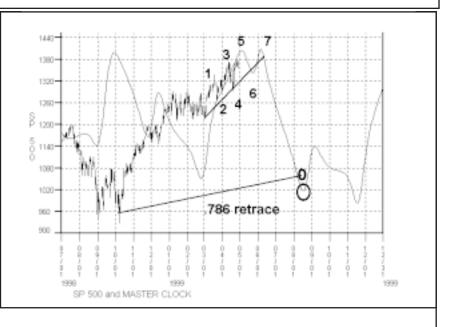
This chart shows the relationship of the Solar stirring force to the U.S. stock market over the past 10 months. The Master Clock was an excellent prediction of prices until last February. Note how it caught the lows at A & C and the highs at B & D. In late February prices began following the inverted, or upside down, version of this curve.

# ENERGY This chart shows the inverted version of the Master Clock.

You can see that since February it has provided a decent forecast for price action. One can even see 7 moves in a small up Chaos Clamshell from the February low.

Chaos theory says that markets have at least two solutions. The electrical waves caused by the energy coming off of the Sun travel both ways around the globe, thereby forming two competing wave patterns. So we are always faced with the possibility of pattern inversions. That is why we use stops.

If the market should follow this curve in June, July, and August we could see a sharp pullback in prices to about 1050 on



the S&P. This would be a .786 retracement of the rally up from last October. The number .786 is the square root of the Fibronacci ratio .618. My good friend Larry Pesavento (520-529-0491) uses these ratios extensively in his trading. It was only last week while listening to his speak at the Astro Economics Conference that it finally sunk into my thick skull the fundamental reason these ratios work. The linear ratios (.618 and 1.618) have to do with how energy waves of any size add together. The square root ratios (.786 and 1.27) have to do with the circular waves generated as electrical waves propagate through the ionosphere. So the pattern shown on the chart is possible.

## QUALITY IMPROVEMENT

Finally, after two months of work, we have our ISDN Internet connection set up and working well. Our ISDN line brings digital Internet connectivity to a 3com router. This router box connects the ISDN line to our Ethernet local area network. Our 8 computers communicate over this local area network. For messages that are not destined to one of the computers on the network, the router box automatically switches them onto the Internet. This all happens transparently through the magic of the microprocessor software in the router box. It is amazing to me that a box this complex even works. I spent many years designing such equipment, and I am staggered at the complexity of this little box. It is very difficult to configure correctly, but once configured, it can do almost anything you want.

We are continuing to work on improving our website. We have upgraded our web server with more memory and duplicate disc drives. We are converting our customer data base to an Access Data Base which can be kept on the web server to

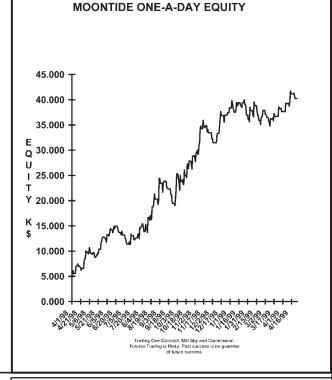
## PEOPLE AND HAPPENINGS

As mentioned earlier, we were deeply saddened by the passing of Col. E.T. Garrett. Those of you wishing to send condolences to his wife, Virginia, can mail them to P.O. Box 278, US Air Force Academy, CO, 80840.

The highlight of this month was attending the Astro Economic Conference in Vancouver. Vancouver is a beautiful city, the people are friendly, and the weather was gorgeous. As always, Grace Morris put together an excellent conference. While small, this conference brought together the best of the best in the financial astrology world. Because the conference and the exhibits were all contained in one large room, I was able to sit at my exhibit and listen to all the talks. Audio tapes and view graph copies are all available from Grace Morris at Astro Economics, Inc., Regency Towers, 1415 W. 22nd Street, Tower Floor, Oak Brook, IL , 60523, (708) 636-3858, Fax (708) 425-7380, email: astro@netwave.net.

If you missed the conference these tapes are a good investment.

See you next month. Happy Trading!



# <section-header>HOTLINE POSITION TRADING TRACK RECORDImage: constrained by the state stat

We did purge addresses last month. If this is a sample

newsletter, you will stay on our list until purged. The date after your name tells you the last month you will receive unless you renew. **Renewals are \$240/year.** Renew now. *I do take 3 month and 6 month renewals as well*. Just pro-rate the cost. *Call 303-452-5566 with your renewal.* Visa and Mastercard taken.

Hon

The **Cash In On Chaos Newsletter** (formerly the Market AstroPhysics Newsletter) is published 12 times per year, between the 1st and the 25th of the month. Subscriptions are \$250 per year or \$300 to include subscription to the AstroDow and Astropoint timing service. We may or may not hold securities mentioned. Sources of information are believed to be reliable, but are not guaranteed. Opinions and recommendations are given with the understanding that our sophisticated investors are aware of the risks involved. Past success is no guarantee of future success. Simulated trading results may over or understate actual results. MAP Newsletter is written and published by Dr. Hans Hannula, PhD, RSA, CTA. 303-452-5566., fax 303-457-9871 MicroMedia (The Chaos Mint), Box 33071, Northglenn, CO 80233. Mastercard, Visa accepted. Hotline number 1-900-776-7272. \$2 / minute for 2 to 4 minutes. Access from non-900 areas can be arranged by calling 303 224 4441.

APRIL						
S	Μ	Т	W	Th	F	Sa
				1	2	3
<b>4</b>	5	<sup>23</sup> 6	7	8	9	10
11			14	М		17
1 <sup>3</sup> v	19	20	21	<sup>2</sup> 22	23	24
25	26	27	28	29	<sup>F</sup> 30	



2 = AstroDow2 3= AstroDow3 4=AstroDow4 P=AstroPoint extreme F=Full moon N= New Moon M = Mercury Lunar Chaos

V= Venus Lunar Chaos

## Your Electric Life, Science for a New Age

by Dr. Al Lason, Ph.D. (aka Dr. Hans Hannula)

Whether you realize it or not, you are being strongly influenced by a very powerful electrical force - the earths electric field. This field produces currents through your body that are 250,000 times as strong as the currents that run your brain. Recognition of this fact, research, and experimentation have led former Bell Labs engineer and scientist Al Larson to a series of insights into many previously unexplained phenomena. His findings cover a wide range of topics, such as dowsing, the human aura, consciousness, bio-circuits, Feng Shui, natal astrology, stock markets, remote viewing, energy field medicine, de ja vu, dreams, and religious experiences. His own discovery of sudden *impulses* \*shows how we are all connected by the field in a Cosmic Internet\*. Al provides a rational explanation of how these phenomena work through the earths electric field, along with guidance of how this knowledge can be used to improve your own life. Do not miss this clear, concise, convincing explanation of how things work.

Just 18 + 2 shipping and handling Call 303 452 5566. US/Canada Mastercard/Visa accepted.

## **XGO CHARTS**

XGO CHARTS FOR ANY MARKET OR PERSON. NEED DATE OF FIRST TRADE OR DATE OF BIRTH. I HAVE DATA FOR MOST STOCKS AND ALL COMMODITIES. CAN DO FOR ANYTHING OR ANYONE ELSE IF YOU KNOW DATE. \$36. ENERGY CHARGING KIT .....\$72 CONCENTRATION HEADBAND .....\$36

ENERGY TRAPS FOR SCREENS ......4 FOR \$20

## MAY DAY SPECIAL

15% off Face of God Course. 26% off all other products, except MoonTide software, on orders over \$72.00. Good until midnight May 31, 1999.